Evolocumab is initiated in Central and Eastern Europe at much higher LDL-C levels than recommended in guidelines: Results from the observational HEYMANS study

V. Blaha¹, R. Margoczy², I. Petrov³, A. Postadzhiyan⁴, K. Raslova⁵, H. Rosolova⁶, I. Bridges⁷, NN. Dhalwani⁸, M. Zachlederova⁹, KK. Ray¹⁰

(1) University Hospital Hradec Kralove and Charles University, Hradec Kralove, Czechia; (2) Middle Slovak Institute of Cardiovascular Diseases, Banska Bystrica, Sofia, Bulgaria; (4) Medical University of Sofia, Bulgaria; (5) Slovak Medical University, National Reference Centre for Freventive Cardiology, Pilsen, Czechia; (7) Amgen Ltd, Uxbridge, United Kingdom; (8) Amgen Inc., Thousand Oaks, United States; (9) Amgen s.r.o., Prague, Czechia; (10) Imperial College London, London, United Kingdom

KEY RESULTS

- In the CEE cohort, patients initiated on evolocumab had baseline LDL-C levels >3x higher than guideline-recommended thresholds for PCSK9 inhibitor initiation. Only half of patients achieved the LDL-C goal of <1.4 mmol/L.
- However, evolocumab use was associated with an LDL-C reduction of >50% within the first 3 months, which was sustained over time.
- Lowering the LDL-C reimbursement threshold for PCSK9 inhibitor initiation would allow more patients to receive combination therapy, thus improving LDL-C goal attainment.

INTRODUCTION

- Elevated low-density-lipoprotein cholesterol (LDL-C) is a major risk factor for cardiovascular disease (CVD)^{1,2}
- PCSK9 inhibitors are recommended if LDL-C goals are not attained despite maximum tolerated statin dose ± ezetimibe²
- LDL-C control as per 2019 ESC/EAS dyslipidemia guidelines is a challenge in clinical practice^{2,3,4}

AIM

- HEYMANS (CHaractEristics of HYperlipidaeMic PAtieNts at Initiation of Evolocumab and Treatment PatternS) describes clinical characteristics and LDL-C control among patients initiating the PCSK9 inhibitor evolocumab, across 12 EU countries³; study period: 05/2016 to 06/2021
- Data from Central Eastern Europe (CEE), i.e. Bulgaria (BG),
 Czechia (CZ), and Slovakia (SK) are reported here

METHODS

- Observational study (NCT02770131) collecting data for
 ≤6 months before and for ≤12 months (core period) and 13 to
 ≤30 months (extension phase) after evolocumab initiation
- Patients ≥18 years newly initiating evolocumab were included;
 patient informed consent was obtained
- Primary outcomes: clinical characteristics of patients receiving evolocumab in routine clinical practice
- Additional outcomes: lipid-lowering therapy (LLT) and lipid profile over time

Disclosures: VB received personal fees from Amgen and Sanofi/Regeneron. RM has received speaker fees from Amgen and Sanofi/Regeneron. IP received research grants from Novartis, Amgen and Boehringer, consulting fees from Amgen, Actavis, Novartis, Medtronic, MSD, Boehringer and Pfizer and speaker honoraria from Amgen, Contego Medical and Medtronic. AP declares grants and personal fees from Amgen, AstraZeneca, Bayer, Gedeon Richter, Novartis, and Teva. HR received lecture fees from Amgen, Novartis and Sanofi; KKR reports grants and personal fees from Abbott, Amgen, AstraZeneca, Bayer, Boehringer Ingelheim, Cargene, Daiichi Sankyo, Esperion, Kowa, Lilly, NewAmsterdam Pharma, Novartis, Pfizer, Sanofi/Regeneron, Scribe Therapeutics and Silence Therapeutics; IB is an employee of Amgen Ltd and stockholder of Amgen; MS is an employee of Amgen (Europe) GmbH and stockholder of Amgen; NND is an employee of Amgen Inc. and stockholder of Amgen.

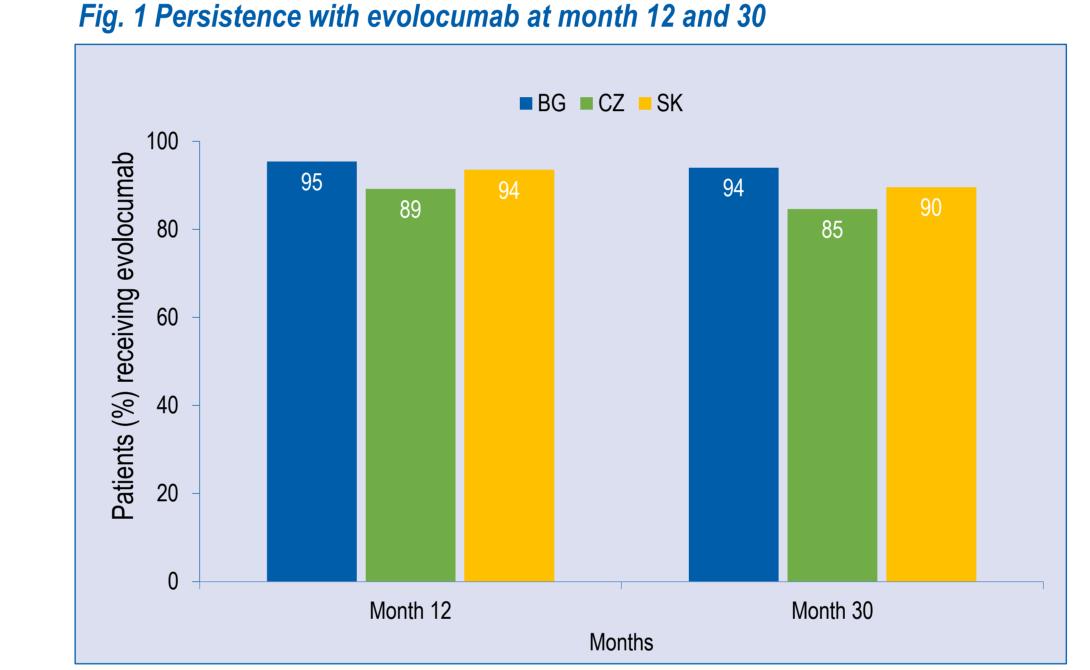
Acknowledgements:* Margit Hemetsberger provided medical writing services, funded by Amgen GmbH.

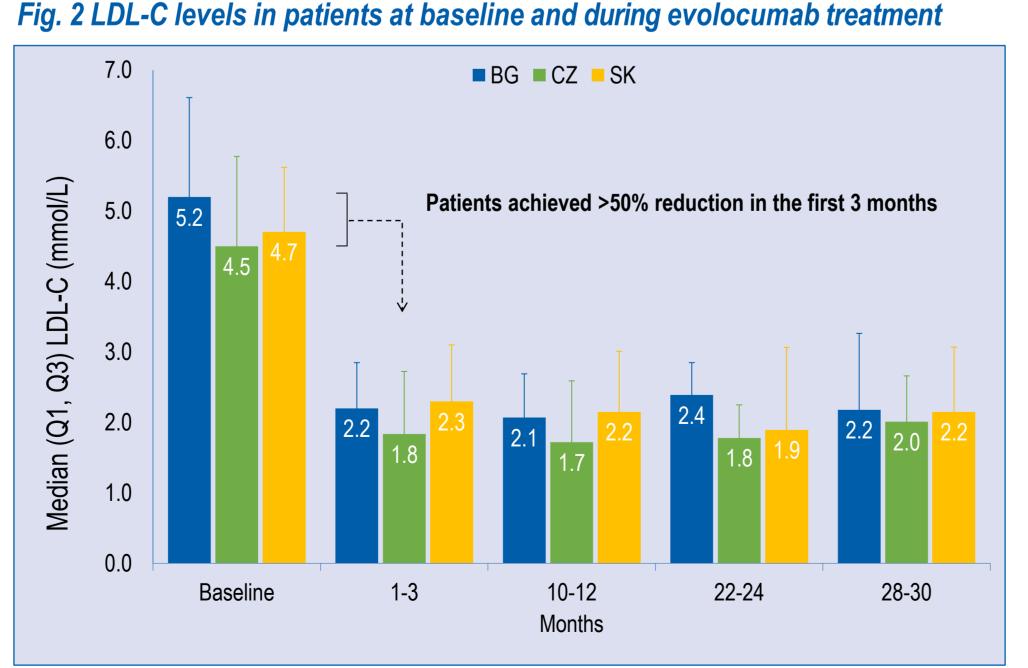
RESULTS

Tab. 1. Patient characteristics

	Bulgaria (N=88)	Czechia (N=120)	Slovakia (N=125)
Mean (SD) duration of FU, mo	23.2 (9.0)	26.1 (5.6)	25.7 (7.7)
Male sex, n (%)	46 (52.3)	64 (53.3)	68 (54.4)
Median (Q1, Q3) age, yrs	57 (50, 63)	60 (51, 67)	62 (54, 67)
Statin intolerance, n (%)	50 (56.8)	77 (64.2)	74 (59.2)
Primary prevention, n (%)	21 (23.9)	31 (25.8)	16 (12.8)
Secondary prevention, n (%)	67 (76.1)	89 (74.2)	109 (87.2)
FH, n (%)	76 (86.4)	65 (54.2)	32 (25.6)
Diabetes mellitus type 2, n (%)	15 (17.0)	16 (13.3)	30 (24.0)
Hypertension, n (%)	70 (79.5)	69 (57.5)	101 (80.8)
Baseline LLT, n (%)			
No statin or ezetimibe	27 (30.7)	68 (56.7)	64 (51.2)
Statin with ezetimibe	22 (25.0)	28 (23.3)	32 (25.6)
Statin without ezetimibe	38 (43.2)	9 (7.5)	11 (8.8)
Ezetimibe without statin	1 (1.1)	15 (12.5)	18 (14.4)

FH, familial hypercholesterolemia; LLT, lipid-lowering therapy; Q, quartile; SD, standard deviation

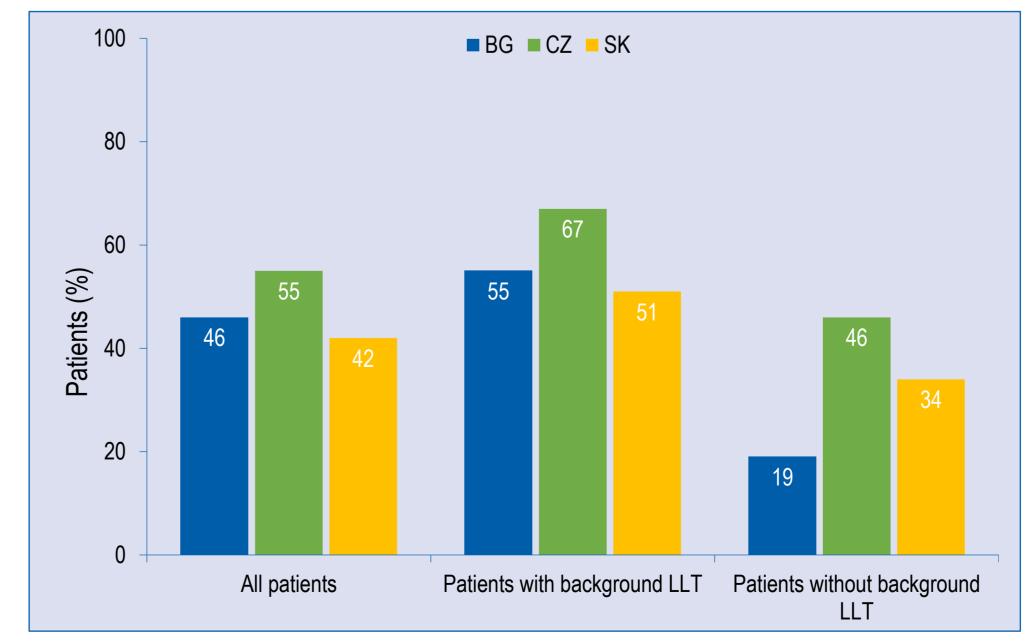




BG, Bulgaria; CZ, Czechia; LDL-C, low-density lipoprotein cholesterol; Q, quartile; SK, Slovakia

References. 1. Catapano A, et al. Eur Heart J 2016;37:2999–3058; 2. Mach F, et al. Eur Heart J 2020;41(1):111–188; 3. Ray KK, et al. EHJ - QCCO 2022;8(4):447-460; 4. Ray KK, et al. EJPC 2021;28(11):1279-1289

Fig. 3 Attainment of the LDL-C goal of <1.4 mmol/L at least once^{1,2}



BG, Bulgaria; CZ, Czechia;; LLT, lipid-lowering therapy; SK, Slovakia; The 2019 ESC/EAS guidelines recommend a ≥50% LDL-C reduction and the achievement of LDL-C <1.4 mmol/L for patients with very high cardiovascular risk. The numbers of patients with high cardiovascular risk was 7, 16, and 5, respectively for BG, CZ, and SK. For these an LDL-C goal of <1.8 mmol/L applies

Patient disposition

- 333 patients from CEE were included (BG=88, CZ=120, SK=125), 325 completed the core period, 200 completed the extension
- The mean (SD) duration of follow-up was between 23.2 months (BG) and 26.1 months (CZ)

Evolocumab use

- Almost all patients received evolocumab at the standard dose of 140 mg once every two weeks
- The mean duration of exposure to evolocumab was between 22.6 months in BG and 25.1 months in CZ
- Persistence with evolocumab was between 95.4% in BG and 89.2% in CZ at month 12 and between 94.0% in BG and 84.6% in CZ at month 30 (Fig. 1)

Lipid-lowering therapy over time

- Patterns of background LLT use varied among countries with 31% not using any background LLT at baseline in BG, 57% in CZ, and 51% in SK (Tab. 1)
- While in BG and SK the number of patients not receiving background LLT increased over time, it remained stable in CZ

LDL-C over time and LDL-C goal attainment

- In all countries, LDL-C was above 4 mmol/L at baseline and was reduced by between 52.5% (SK) and 63.8% (CZ) within the first three months and remained sustainably low thereafter (Fig 2)
- Attainment of <1.4 mmol/L was between 55% (CZ) and 42.3% (SK) and goal attainment was higher in patients receiving background LLT (Fig. 3)

AMGEN

© 2022 Amgen Inc.